

## HDMI / Universal Analog HDBaseT Extender HDC-TH200

The IDK HDC-TH200 is a transmitter for long-distance transmission of HDMI/DVI and Analog (video and audio) input signals over a twisted pair cable. Since HDMI/DVI signals are transmitted without compression or processing, the image quality can be kept. Input signals are automatically detected and switched according to the setting of the input auto switching function.

Specification				Description
	Item			Description 1 input / HDMI Deep Color (*1), DVI1.0
			Number / Signal	- HDCP 1.4 (Pass through) (*2)
		HDMI / DVI		- CEC (Pass through)
	Video			- TMDS clock: 25 MHz to 225 MHz
				- Dot clock: 25 MHz to 165 MHz
			Connector	1 female HDMI Type A
			Others	Built-in cable EQ, EDID emulation
		Universal analog	Number / Signal	1 input / Composite video, S-Video, Analog RGB/Analog YPbPr (auto-recognition) - Composite video (VBS Signal): 1.0 V[p-p]/75 Ω
				- Composite video (VBS Signal): 1.0 V[p-p]//5 Ω - Y/C Signal: 1.0 V [p-p] (Y) /0.286 V [p-p] (C) /75 Ω
Input				- 4/C Signal. 1.0 V [p-p] ( 1 / 0.266 V [p-p] (0 / 75 Ω - Analog RGB: 0.7 V [p-p] / 75 Ω HS/VS TTL level,
				- Analog YPbPr: 1.0 V [p-p] / 75 Ω H3/V3 11 [evel,
			Connector	1 female 15-pin HD
			Others	EDID emulation
			Others	NTSC / PAL
				480i / 480p / 576i / 576p / 720p / 1080i / 1080p
		Formats		VGA to QWXGA
				* WUXGA / QWXGA: only Reduced Blanking is supported.
				1 input / Multi-channel linear PCM up to 8 channels
	Audio	Digital	Number / Signal	- Sampling frequency: 32 kHz to 192 kHz
				- Sample bit: 16 bit to 24 bit
				- Reference level:-20 dBFS
				- Max. input level: 0 dBFS
			Connector	1 female HDMI Type A
		Analog	Number / Signal	1 input / Stereo L/R unbalanced signal
				- Input impedance: 24 k $\Omega$
				- Reference level: -10 dBu
				- Max. input level: +10 dBu
			Connector	1 Stereo mini pin jack 3.5 mm
	Video Number / Signal Connector		Number / Signal	1 output / HDBaseT
			Nulliber / Signal	Cable: Cat5e/Cat6 (STP/UTP straight cable), CAT.5E HDC cable (*4)
			Connector	1 RJ-45 (*3)
	Coni			1 output / Multi-channel linear PCM up to 8 channels
Output			Number / Signal	- Sampling frequency: 32 kHz to 192 kHz
				- Sample size: 16 bit to 24 bit
				- Reference level: -20 dBFS
				- Max. output level: 0 dBFS
			Connector	1 RJ-45
Max.		Input	HDMI/DVI	From 32.8 ft. / 10 m up to 99 ft. / 30 m (approx.) (*5)
extension distance		Output	HDBaseT	Max. 330 ft. / 100 m (approx.) (*6)
Function		Analog video	processing	3D Y/C separation
				Auto input detection and switching
		0.1		Last memory
		Others		Anti-Snow (*7)
				Connection Reset (*8)
			Newskar / Oirest	Front panel security lockout
Control port			Number / Signal	1 port / 10Base-T (Auto Negotiation), 100Base-TX (Auto Negotiation), Auto MDI/MDI-X
			Connector	1 RJ-45
Others	AC adapter			Input: 100 - 240 VAC ± 10%, 50 Hz / 60 Hz ± 3 Hz
	Power consumption			Output: 12 VDC 3 A 36 Watts (AC adapter is supplied) About 11 Watts
				About 11 Watts 8.27 x 1.08 x 5.91"/ 210 (W) x 27.5 (H) x 150 (D) mm
	Dimensions			(EIA rack 1/2U widths and low height, not including projections)
	Weight			1.98 lbs. / 0.9 kg
	~ ~ ~			Operating: 32°F to 104°F / 0°C to +40°C
	Temperature			Storage: $-4^{\circ}F$ to $+176^{\circ}F / -20^{\circ}C$ to $+80^{\circ}C$
	Humidity			Operating/ Storage humidity: 20% to 90% (Non Condensing)
	numuny	Training y		perating, otorage number, 20% to 30% (non condensing)

\*2

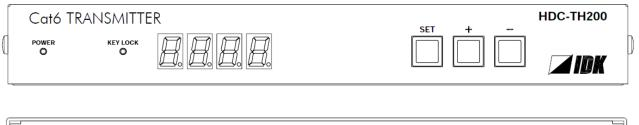
30 bit/pixel (10 bit/component) and 36 bit / pixel (12 bit / component) Deep Color is supported while xvYCC, 3D, ARC and HEC are not supported. HDCP-compliant DVI signals are not supported. To transmit these signals, use our extender which supports DVI signals or MSD-402. RJ-45 (HDBaseT output connector) is only for Cat5e/Cat6 twisted pair cable. Please do not use it for LAN devices or the like. T568A or T568B straight connection. HDC.CAT5E cable is HDBaseT recommended cable which IDK developed. The extension distance depends on connected I/O devices. The distance above is the maximum transmission distance when a cable made by IDK (AWG24) is used and signals, \*3 \*4 \*5 1080p@60 24 bit / pixel (8 bit / component), are input or output. If the connected device is not matched to the unit or if other makers' cables are used, video signals can be unstable or video signals cannot be output, even though the transmission distance is within the distance above.

If connected to a device whose status is significantly bad, video signal can be unstable or cannot be output. Check the operation beforehand or contact us. The anti-snow feature automatically fixes snow noise that is a specific symptom of HDCP-compliant signals and mainly occurs at start-up. This feature does not work when snow \*6 \*7

noise has already occurred during startup or when it occurs due to a bad condition of HDCP-compliant signals and mainly occurs at start-up. This feature does not work when show noise has already occurred during startup or when it occurs due to a bad condition of the transmission line. For digital systems, some problems, such as an HDCP authentication error, can often be recovered by physically disconnecting and reconnecting the digital cables. However, the Connection Reset feature will fix these problems automatically without the need to physically plug and unplug the cables. It creates the same condition as if the cable were physically disconnected and reconnected. This feature only works for the HDC's output. If other devices are connected between the HDC's output and sink device, this feature \*8 may be invalid.

•All specifications and drawings are subject to change without notice. •Please do not use the supplied AC adapter and power supply cable for other products. •Blu-ray Disc and Blu-ray are trademarks of Blu-ray Disc Association. The terms HDMI and HDMI High-Definition Multimedia Interface, and the HDMI Logo are trademarks or registered trademarks of HDMI Licensing, LLC in the United States and other countries. ●PJLink is a trademark in Japan, the United States, and other countries/regions. ●HDBaseT<sup>\*\*</sup> and the HDBaseT Aliance Logo are trademarks of the HDBaseT Aliance. The terms Anti-snow and Connection Reset are registered trademarks of IDK Corporation in Japan OIP-NINJAR is a registered trademarks of IDK Corporation. OAll other company and product names mentioned in this document are either registered trademarks or trademarks of their respective owners. In this document, the "®" or """ marks may not be specified.

Front and rear panel



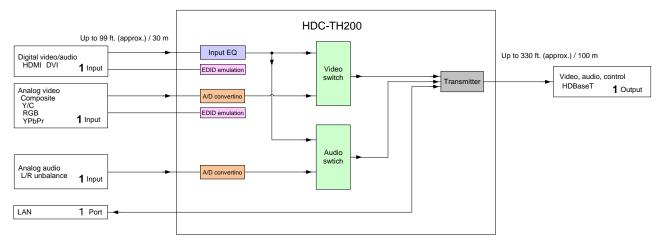


•All specifications and drawings are subject to change without notice. •Please do not use the supplied AC adapter and power supply cable for other products. •Blu-ray Disc and Blu-ray Disc Association. •The terms HDMI and HDMI High-Definition Multimedia Interface, and the HDMI Logo are trademarks or registered trademarks of HDMI Licensing, LLC in the United States and other countries. •PJLink is a trademark in Japan, the United States, and other countries/regions. •HDBaseT<sup>\*\*</sup> and the HDBaseT eligibered trademarks of IDK Corporation in Japan •IP-NINJAR is a registered trademarks of IDK Corporation. •All other company and product names mentioned in this document are either registered trademarks or trademarks of their respective owners. In this document, the "®" or "\*\*" marks may not be specified.

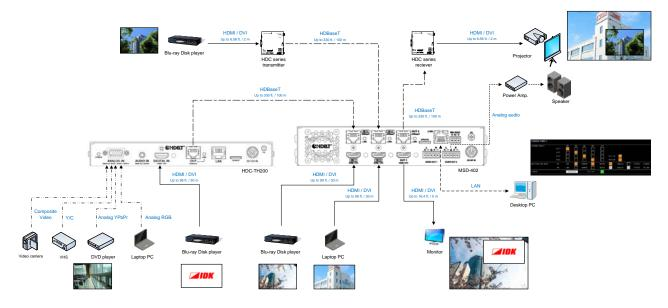


# HDMI / Universal Analog HDBaseT Extender HDC-TH200 Diagram and Features

Diagram



#### Sample connection diagram



#### [Features]

#### Video

- Up to QWXGA (RB)\*1 or 1080p
- HDCP supported
- 3D Y/C separation for NTSC and PAL signals
- Digital cable EQ
- INPUT: up to 33 ft. to 98.43 ft. / 10 m to 30 m
- Up to 328.08 ft. approx. / 100 m signal extension over a Cat6 cable
- Anti-snow

## Audio

· Embedding analog audio into digital signals

## Control output

· LAN (Bi-directional communication)

### Others

- EDID emulation
- · Auto input detection and switching
- CEC (Pass through)
- Last memory
- Connection Reset
- Front panel security lock out
- Lock mechanism for AC adapter

•All specifications and drawings are subject to change without notice. •Please do not use the supplied AC adapter and power supply cable for other products. •Blu-ray Disc and Blu-ray Disc Association. •The terms HDMI and HDMI High-Definition Multimedia Interface, and the HDMI Logo are trademarks or registered trademarks of HDMI Licensing, LLC in the United States and other countries. •PJLink is a trademark in Japan, the United States, and other countries/regions. •HDBaseT<sup>\*\*</sup> and the HDBaseT Alliance Logo are trademarks of IDK Corporation in Japan •IP-NINJAR is a registered trademarks of IDK Corporation. •All other company and product names mentioned in this document are either registered trademarks or trademarks of their respective owners. In this document, the "®" or "\*\*" marks may not be specified.