Zoom Lens

ET-D3LEW60

This zoom lens is designed for use with Panasonic's applicable projectors. The lens makes it possible to vary the projection distance by changing the focal distance.

NOTE: Please use the lens only on the specified Panasonic projector.

Specifications

F value: 2.5

Focal distance (f): 19.6 - 23.5 mm

Throw ratio: 0.991-1.18:1 for PT-RQ32K (16:10 aspect ratio)

> 0.924-1.10:1 for PT-RZ31K/RZ21K (16:10 aspect ratio) 1.01-1.19:1 for PT-RS30K/RS20K (4:3 aspect ratio)

Compatible models: PT-RQ32K/PT-RZ31K/PT-RS30K/PT-RZ21K/PT-RS20K Lens ID

Dimensions (W \times H \times D): $160 \times 160 \times 357 \text{ mm} (6-5/16 \times 6-5/16 \times 14-1/16 \text{ inches})$

Weight: Approximately 8.7 kg* (19.2 lbs*)

[Group A] Applicable projector

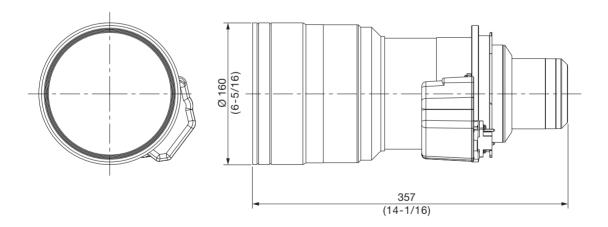
PT-RZ21K/RS20K

[Group B]

PT-RZ31K/RS30K PT-RQ32K

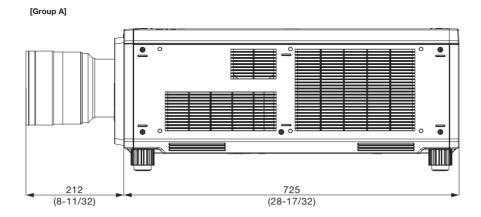
*Average value. May differ depending on the actual unit. The throw ratio is an approximate value calculated by dividing the screen width by the projection distance.

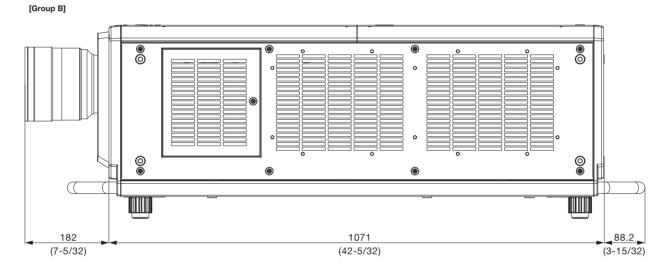
Dimensions



unit : mm (inch) NOTE: This illustration is not drawn to scale.

NOTE: Please read the projector's instruction manual for throw distances. Weights and dimensions shown are approximate. Specifications subject to change without notice.





unit : mm (inch) NOTE: This illustration is not drawn to scale.

NOTE: Please read the projector's instruction manual for throw distances.

Weights and dimensions shown are approximate. Specifications subject to change without notice.